

Event Registration (USSD)





Learning Outcomes

By the end of this module you should be able to;

Register for an event on DigiMal via the USSD code *538#

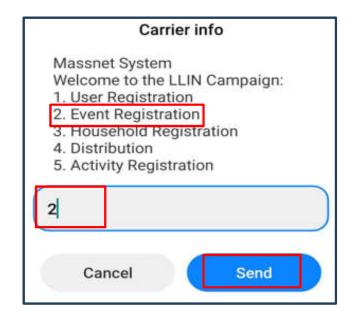




How to Register for an Event



1. Dial *538 # on your phone

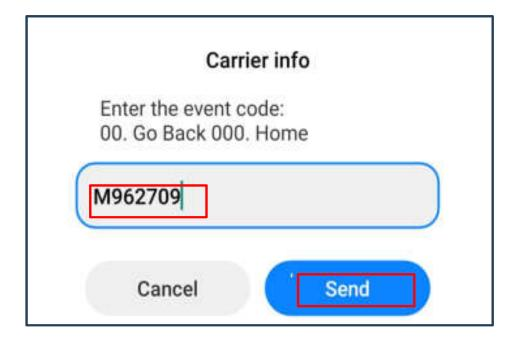


2.Type **2** to select User Registration and click **Send**

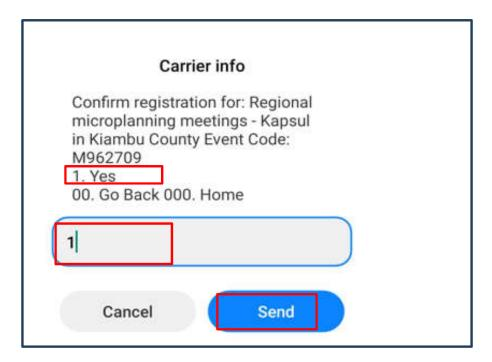




How to Register for an Event



3.Type the **Event Code** provided by the **Event Host**



4. Type **1** to confirm your registration to the event and click **Send**

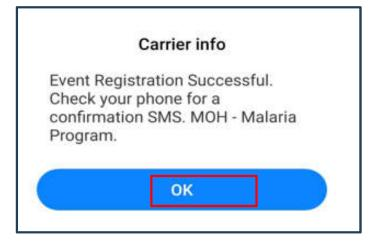




How to Register for an Event

Hannah Karanja, you have been added as participant to event: Regional microplanning meetings - Kapsul in Kiambu County and your registration code is 680714. Register your code with the event host.

4. Give your event host your **registration code** indicated above for them to register you for event on the platform



5. You will receive a notification of successful Event Registration

Dear Karanja, your registration for the event: Regional microplanning meetings is confirmed.

6. You will receive a confirmation message as above





Appreciation













PMI Kinga Malaria



